

How to Print an Official School Certificate for School Entry and an Immunization Record in KYIR

This quick guide demonstrates how to print out the official school certificate for school entry, the COVID19 vaccination record, and immunization record in Kentucky Immunization Registry (KYIR).

Official School Certificates: This document is intended only for children 18 years of age and younger who are attending a daycare, a preschool program, or a public/private primary or secondary school. Certificates will not include COVID-19 immunizations.

COVID-19 Vaccination Record: This document only includes COVID-19 immunization information.

Immunization Record: This document is a complete immunization record that may be used for all ages to keep a record of immunization status. It cannot be used in place of an official immunization certificate for school entry.

Step 1: From the KYIR home page, double check that the Default Provider/Clinic is set to the clinic you are working with. Click **Patients** from the left side panel and then **Search** to bring you to the patient search page.



Our Mission: To improve the health and safety of people in Kentucky through **Prevention**, **Promotion**, **and Protection**

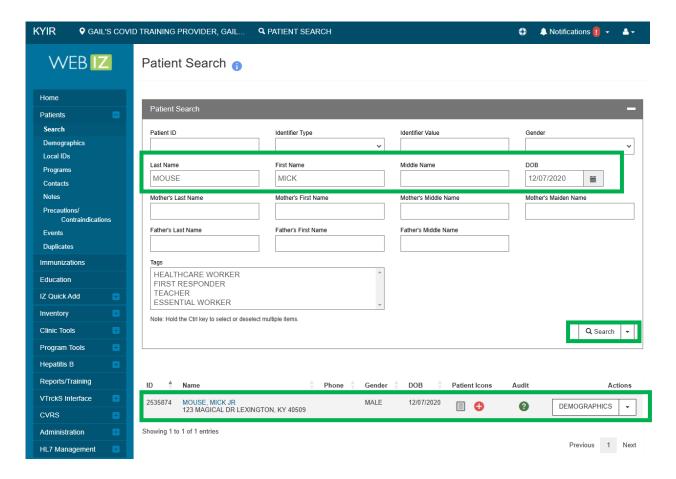
Our Vision: Healthier People, Healthier Communities.

Our REACH Values: Responsiveness Equity Accountability Collaboration Honesty





Step 2: On the patient search page, type in the first two letters of the last name, first two letters of the first name, and the patients birth date that you are adding an immunization for. Click **Search**. Patients matching that criteria will populate below.



Note: If not found, add patient as new. See the Adding New Patients guide in KYIR Reports/Training tab.

FORM: Profrigerator Temp Log February

GUIDE: Adding New Patients

GUIDE: Adding Historical Records in KYIR

Our Mission: To improve the health and safety of people in Kentucky through **Prevention**, **Promotion**, and **Protection**

Our Vision: Healthier People, Healthier Communities.

Our REACH Values: Responsiveness Equity Accountability Collaboration Honesty





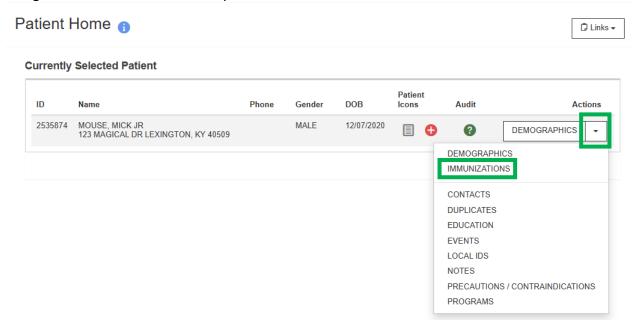
Note: If patient demographic is not update, see Updating Patient's Primary Contacts guide in KYIR.

GUIDE: Updating Patient Active Inactive Status

GUIDE: Updating Patient Active Inactive Status

GUIDE: Updating Tamp Log to KVID

Step 3: Patient information will populate on the screen. Once the correct patient is located, navigate to the **Actions** menu drop down arrow and select **Immunizations**.



Step 4: From the patients Immunizations page, click on the Links drop down in the top right-hand corner. Select any of following: **Official School Certificate**, **COVID-19 Vaccination Record**, and/or **Immunization Record**.

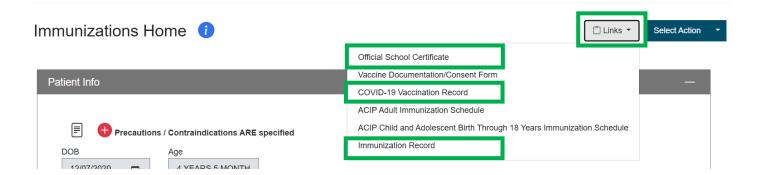
Note: Ensure your browser's pop-up blocker is turned off for the Certificate/Immunization Record to generate the PDF file to print.

Our Mission: To improve the health and safety of people in Kentucky through **Prevention**, **Promotion**, **and Protection**

Our Vision: Healthier People, Healthier Communities.







Official School Certificates: This document is intended only for children 18 years of age and younger who are attending a daycare, a preschool program, or a public/private primary or secondary school. Certificates will not include COVID-19 immunizations.

COVID-19 Vaccination Record: This document only includes COVID-19 immunization information.

Immunization Record: This document is a complete immunization record that may be used for all ages to keep a record of immunization status. It cannot be used in place of an official immunization certificate for school entry.

Our Mission: To improve the health and safety of people in Kentucky through **Prevention**, **Promotion**, and **Protection**

Our Vision: Healthier People, Healthier Communities.

